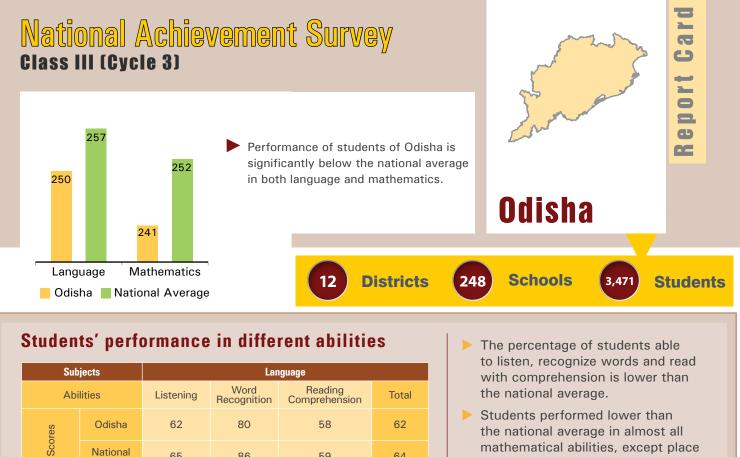


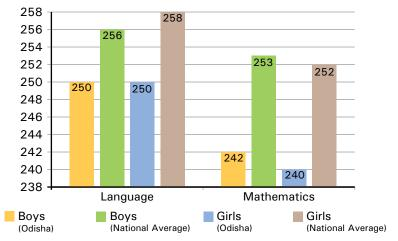
Educational Survey Division રાષ્ટ્રીય શૈક્ષિक અનુસંથાન ઔર પ્રશિક્ષण પરિષદ્ NATIONAL COUNCIL OF EDUCATION RESEARCH AND TRAINING Sri Aurobindo Marg, New Delhi 110016.





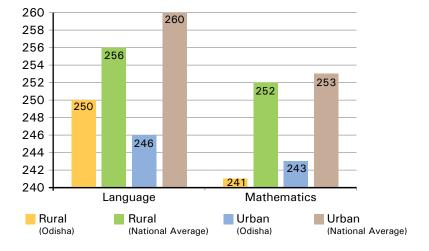
	Averag	e o	5 0	50	59		04	value.				
Subjects		Mathematics										
A	bilities	Addition	Subtraction	Multiplication	Division	Place Value	Measurement	Geometry	Money	Data Handling	Patterns	Tota
Scores	Odisha	64	60	61	55	59	63	61	75	71	63	63
	National Average	69	65	63	57	59	66	66	78	77	69	66

Gender wise performance of students



Performance of both boys and girls is lower than the national average in both language and mathematics. a

unite for children



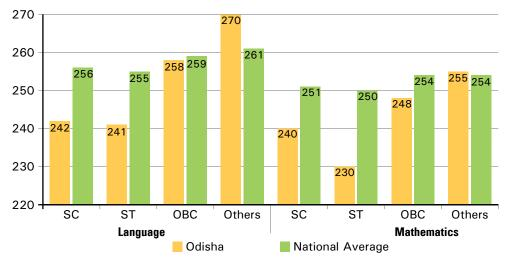
Rural- Urban performance of students

Performance of both rural and urban students is lower than the national average in both language and mathematics.

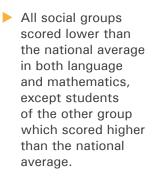
Distribution of students' scores

Subjects		0-35%	36-50%	51-75%	Above 75 %
Language	Odisha	11.9	19.2	42.3	26.6
Language	National Average	10.2	17.3	43.0	29.5
Mathematica	Odisha	11.3	20.0	35.8	33.0
Mathematics	National Average	8.7	15.2	36.9	39.2

The largest proportion of students in the state scored 51-75% correct answers in both language and mathematics.



Performance of students by Social Groups



Regional^{*} **Snapshot**

Language (Average Score)	State/UT	Mathematics (Average Score)
227 (2.4)	Bihar	230 (3.3)
242 (2.8)	Jharkhand	249 (3.1)
250 (2.1)	Odisha	241 (2.6)
271 (2.8)	West Bengal	255 (2.7)
257 (0.5)	National Average	252 (0.5)

Note: Standard Error has been given in parenthesis