

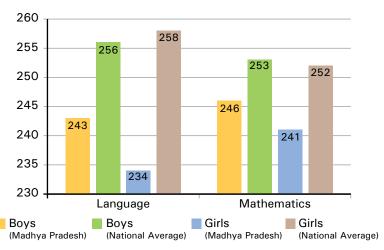
# Students' performance in different abilities

Subje	ects	Language				
Abilities		Listening	Word Reading Recognition Comprehension		Total	
Scores	Madhya Pradesh	62	83	52	58	
Sco	National Average	65	86	59	64	

- The percentage of students able to listen, recognize words and read with comprehension is lower than the national average.
- Students performed lower than the national average in most of the mathematical abilities, except for subtraction and place value.

Sub	jects	Mathematics										
Abi	lities	Addition	Subtraction	Multiplication	Division	Place Value	Measurement	Geometry	Money	Data Handling	Patterns	Total
Scores	Madhya Pradesh	68	68	59	56	63	61	53	73	73	65	64
	National Average	69	65	63	57	59	66	66	78	77	69	66

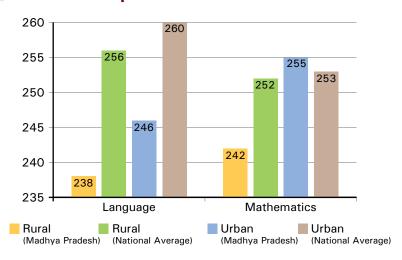
# **■Gender wise performance of students**



Performance of both boys and girls in the state is lower than the national average in both language and mathematics.



### Rural- Urban performance of students



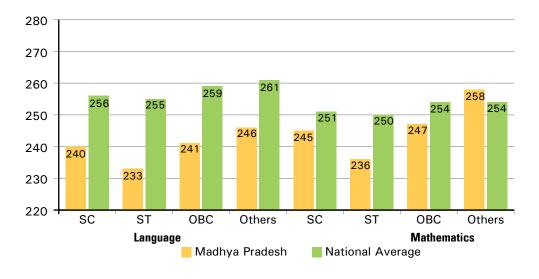
- Performance of both rural and urban students is lower than the national average in language.
- Performance of rural students is lower than the national average in mathematics, while that of urban students is higher.

#### Distribution of students' scores

Subjects		0-35%	36-50%	51-75%	Above 75 %
Language	Madhya Pradesh	12.5	23.8	47.7	16.1
	National Average	10.2	17.3	43.0	29.5
Mathematics	Madhya Pradesh	9.9	17.2	39.9	33.1
	National Average	8.7	15.2	36.9	39.2

► The largest proportion of students in the state scored 51-75% correct answers in both language and mathematics.

### Performance of students by Social Groups



All social groups scored lower than the national average in both language and mathematics, except for others which scored higher than the national average.

# Regional\* Snapshot

Language (Average Score)	State/UT	Mathematics (Average Score)
226 (2.4)	Chhattisgarh	222 (2.6)
274 (3.2)	Dadra Nagar Haveli	267 (2.5)
280 (10.5)	Daman & Diu	279 (5.5)
274 (2.9)	Goa	248 (2.8)
262 (2.0)	Gujarat	255 (2.2)
239 (2.2)	Madhya Pradesh	243 (2.5)
271 (2.5)	Maharashtra	262 (2.5)
257 (0.5)	National Average	252 (0.5)

Note: Standard Error has been given in parenthesis