

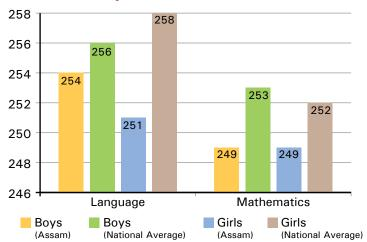
Students' performance in different abilities

Subjects		Language					
Abilities		Listening	Word Recognition	Reading Comprehension	Total		
Scores	Assam	60	84	60	63		
	National Average	65	86	59	64		

- ► The percentage of students able to listen and recognize words is lower than the national average.
- Students performed lower than the national average in some mathematical abilities, while higher in some.

Sub	jects	Mathematics Mathematics										
Abi	lities	Addition	Subtraction	Multiplication	Division	Place Value	Measurement	Geometry	Money	Data Handling	Patterns	Total
Scores	Assam	68	65	66	59	60	65	65	74	73	66	66
	National Average	69	65	63	57	59	66	66	78	77	69	66

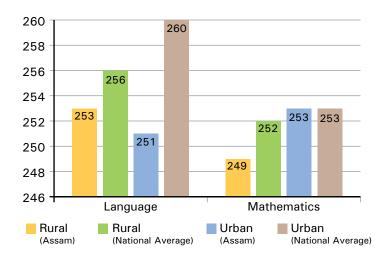
Gender wise performance of students



Performance of both boys and girls is lower than the national average in both language and mathematics.



Rural- Urban performance of students



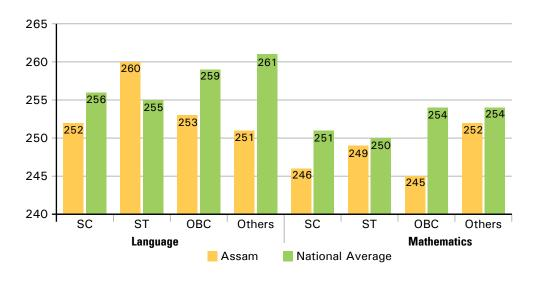
Performance of both rural and urban students is lower than the national average in language, while in mathematics it is only in rural area.

Distribution of students' scores

Subjects		0-35%	36-50%	51-75%	Above 75 %
Language	Assam	8.2	18.0	48.9	25.0
	National Average	10.2	17.3	43.0	29.5
Mathematics	Assam	8.4	17.3	35.1	39.2
	National Average	8.7	15.2	36.9	39.2

- The largest proportion of students in the state scored 51-75% correct answers in language.
- ➤ The largest proportion of students in the state scored above 75% correct answers in mathematics.

Performance of students by Social Groups



- Performance of SC, OBC and other students is lower than the national average while it is higher for ST students in language.
- All social groups scored lower than the national average in mathematics.

Regional* Snapshot

Language (Average Score)	State/UT	Mathematics (Average Score)
247 (3.1)	Arunachal Pradesh	245 (2.7)
253 (2.0)	Assam	249 (2.2)
267 (3.7)	Manipur	263 (2.9)
252 (1.9)	Meghalaya	241 (1.9)
278 (2.2)	Mizoram	265 (2.2)
255 (3.4)	Nagaland	249 (3.4)
274 (2.3)	Sikkim	257 (2.3)
281 (2.2)	Tripura	262 (2.7)
257 (0.5)	National Average	252 (0.5)

Note: Standard Error has been given in parenthesis